Gumlet Webinar

ANURADHA NAIK• NOV 2023


Everything about adding videos to your website TABLE OF CONTENTS

Setting Up Video Optimization

2 Exploring Use Cases/ Examples Of How To Implement Gumlet Video

3 How To Get Image Optimization Benefits

4 Q&A On Gumlet Black Friday LTD



SETUP VIDEO OPTIMIZATION



Designate where your videos are going to be uploaded from

You can specify where your original videos are going to be uploaded from

Curate ideal video processing settings

Customize your video processing settings per your requirements before proceeding to upload

Explore integration & customization options that work best for your website

We give you full flexiblity with how you wish to distribute your videos



RESOURCES FOR SETTING UP VIDEO **OPTIMIZATION**

Documentation To Setup Video Optimization

How To Setup Video Analytics

How To Customize The Gumlet Video Player

Basic Setup Workflow Demo

Getting Started With Our API

Difference Between Sharable Vs Playback Vs Embed URL



ECOMMERCE

Play multiple videos on a single page

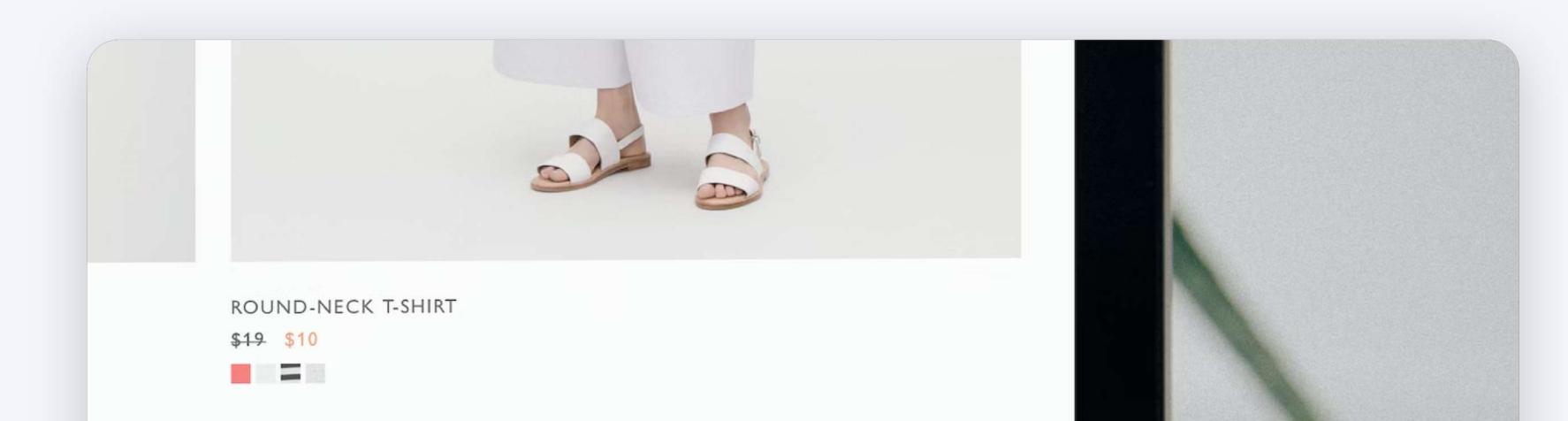
What settings work best with playing multiple videos

Enabling autoplay

Explore best practices when enabling autoplay on product videos

Additional Customizations

Please explore embed code parameters and player customizations OR choose and customize your own video player to use in conjuction with our playback url



EDTECH

Disable skip option

Make sure students watch the whole video

Stream to low bandwidth areas

Tweak video processing settings to help students with limited internet connectivity

Make content more interactive

Add chapters & link to assignments throughout the video



OTT & MEDIA	Explore the ease of playing encrypted content with Gumlet play

Generating & Using Subtitles

Playing Protected Content

Take a look at the various options we have available for distrtibuting video content with subtitles

Using Per-Title Encoding

Discover how per title encoding can provide you with premium video optimization similar to Netflix

Monetizing Video Content

Explore best practices in Video monetization available with Gumlet





RESOURCES SPECIFIC TO USE CASES

Per Title Encoding What Is It & Why You Need It

How To Monetize Videos

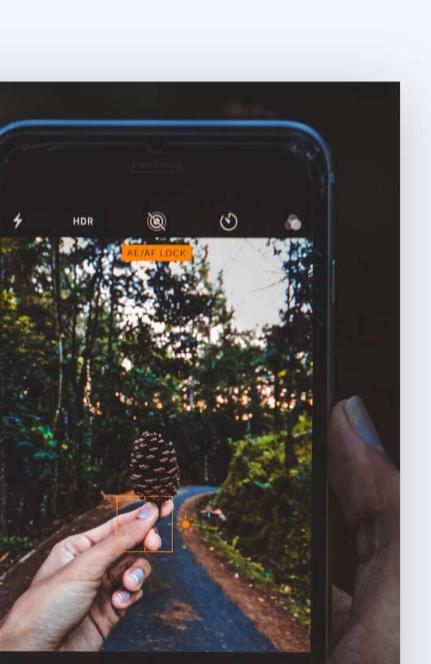
What is DRM

How To Generate Subtitles On Gumlet

Customizing the Embed Code For Your Usecase



SETUP IMAGE OPTIMIZATION



Create an Image Source

You will need to specify where your original images are going to be available

Leverage the best option to integrate

Please choose from the best option based on your platform/tech-stack

Customize & Scale

Explore our full suite of image parameters you can tweak to get the best results



RESOURCES TO SETUP IMAGE OPTIMIZATION

Documentation To Get Started

<u>Gumlet Integrations For Image Optimization Specific To Platform</u>

Documentation Of Gumlet Image API



Basic Image Optimization Workflow

Demo Of Serving Gumlet Optimized Images Via Your Own Domain

Additional Reading

Black Friday Sale

Gumlet Video LTD





Starts On 19th Nov 4PM CST



How to implement video analytics without any code

2 How to create a branded video channel

3 How to import videos from Vimeo to Gumlet

How to customize your video player to match your brand

5 How to protect your videos: DRM and more

